# RELIABILITY MEASURES OF A SYSTEM OF TWO NON-IDENTICAL UNITS WITH PRIORITY SUBJECT TO WEATHER CONDITIONS

## Savita Deswal\* and S.C. Malik\*\*

\*\*Department of Statistics, M.D. University, Rohtak-124001, India \*UGC Teacher Fellow, Department of Statistics, M.D. University, India E Mail: \*sdeswal2981@gmail.com; \*\*sc\_malik@rediffmail.com

> Received August 30, 2014 Modified June 10, 2015 Accepted June 21, 2015

#### Abstract

In this paper, reliability measures of a system of two non-identical units operating under normal and abnormal weather conditions are obtained in steady state using semi-Markov process and regenerative point technique. Initially, one original unit (called main unit) is operative while the other substandard unit (called duplicate unit) is taken as spare in cold standby. Each unit has direct complete failure from normal mode. There is a single server who visits the system immediately to carry out repair of the failed unit. However, repair of the failed unit is not allowed in abnormal weather while system remains operative. Priority is given to operation and repair of main unit over duplicate unit. The distributions for failure times of the units and time to change of weather conditions are taken as negative exponential while that of repair time of the units are arbitrary. All random variables are statistically independent. The results for some important reliability measures have been analyzed graphically for arbitrary values of various parameters and costs.

Key Words: Non-identical Units, Priority, Weather Conditions, Reliability Measures.

## 1. Introduction

A lot of research work on reliability modeling of maintained systems has been carried out by the researchers in the field of reliability by considering identical units and static environmental conditions. Osaki and Asakura, (1970), Goel and Sharma (1989) and Kadyan et al.(2012) investigated reliability models of such systems with different repair policies. But, sometimes it is very difficult to afford a high cost identical unit in spare. In such a situation, a substandard unit might be taken as spare in cold standby not only to protect operation of the system but also to minimize the operating cost. Kishan and Jain (2012) and Mokkadis et al. (1989) discussed standby systems of non-identical units with different sets of assumptions on failure and repair. Further, the performance of repairable systems can be improved by giving priority in repair disciplines. Kadian et al.(2004) introduced the concept of priority while analyzing a system of non-identical units. Furthermore, it is very difficult to keep the environmental conditions under control which may fluctuate due to changing climate and other natural catastrophic. Therefore, Goel and Sharma(1985), Gupta and Goel(1991), Gupta et al. (2010) have obtained reliability measures of cold standby repairable systems operating under different weather conditions.

While considering above facts and practical situations in mind, here reliability measures of a system of non-identical units operating under different weather conditions- normal and abnormal are obtained using semi-Markov process and regenerative point technique. Initially, one original unit (called main unit) is operative while the other substandard unit (called duplicate unit) is taken as spare in cold standby. Each unit has direct complete failure from normal mode. A single server is available immediately for repairing the failed unit. Priority is given to operation and repair of main unit over duplicate unit. Repair activities are not allowed in abnormal weather whereas system remains operative. The distributions of failure time of the units and time to change of weather conditions are taken as negative exponential while the distributions for repair time of the units are arbitrary with different probability density functions. The expressions for some measures of system effectiveness such as transition probabilities, mean sojourn times, mean time to system failure (MTSF), availability, busy period of the server and profit function are derived in steady state. The graphs for MTSF, availability and profit have been drawn with respect to normal weather rate for arbitrary values of various parameters and costs.

## 2. System description and assumptions

- (i) There is a system of two non-identical units- one original unit (called main unit) and the other substandard unit(called duplicate unit).
- (ii) The main unit is initially operative and the duplicate unit is taken as spare in cold standby.
- (iii) A single repair facility is provided immediately as and when required.
- (iv) There are two weather conditions-normal and abnormal.
- (v) Priority is given to operation and repair of the main unit over duplicate unit.
- (vi) Repair activities are not allowed in abnormal weather.
- (vii) System remains operative in both abnormal and normal weather conditions.

(viii)The random variables are statistically independent.

- (ix) The unit works as new after repair.
- (x) Switch devices are perfect.
- (xi) The distributions of failure time of the units and time to change of weather conditions are taken as negative exponential while the distributions for repair time of the units are arbitrary with different probability density functions.

## 3. Notations

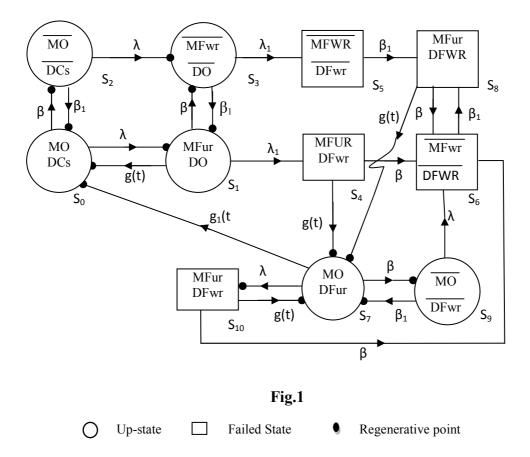
	The set of regenerative states Main/Duplicate unit is good and operative
MO / DO	: Main/Duplicate unit is good and operative in abnormal
	weather
DCs/ DCs	: Duplicate unit is in cold standby in normal weather/
	abnormal weather Constant failure rate of Main /Duplicate unit Constant rate of change of weather from normal to
	abnormal/abnormal to normal weather

MFur/DFur MFUR/DFUR	<ul> <li>Main/duplicate unit failed and under repair</li> <li>Main/duplicate unit failed and under repair continuously</li> </ul>	
MFwr/DFwr MFWR/DFWR	from previous state : Main/duplicate unit failed and waiting for repair : Main/duplicate unit failed and waiting for repair continuously from previous state	
MFwr / DFwr	: Main/Duplicate unit failed and waiting for repair due to abnormal weather	
MFWR / DFWR	: Main/Duplicate unit failed and waiting for repair continuously	
from		
$\begin{array}{l} g(t)/G(t) \\ g_1(t)/\ G_1(t) \\ q_{ij} (t)/Q_{ij} (t) \end{array}$	<ul> <li>previous state due to abnormal weather</li> <li>pdf/cdf of repair time of Main unit</li> <li>pdf/cdf of repair time of Duplicate unit</li> <li>pdf/cdf of passage time from regenerative state i to a regenerative state j or to a failed state j without visiting any other regenerative state in (0,t]</li> </ul>	
$q_{ij.kr}\left(t\right)\!/\left.Q_{ij.kr}\left(t\right)\right.$	<ul> <li>pdf/cdf of direct transition time from regenerative state i to a regenerative state j or to a failed state j visiting state k,r once in (0,t]</li> </ul>	
$q_{ij,k,(r,s)}^{n}(t)/Q_{ij,k,(r,s)}^{n}(t)$	: pdf/cdf of direct transition time from regenerative state i to a regenerative state j or to a failed state j visiting state k once and n times through states r and s.	
M <sub>i</sub> (t)	<ul> <li>Probability that the system is up initially in regenerative state S<sub>i</sub> at time t without visiting to any other egenerative state</li> </ul>	
W <sub>i</sub> (t)	<ul> <li>Probability that the server is busy in state S<sub>i</sub> up to time t without making any transition to any other regenerative state or returning to the same via one or more non-regenerative states</li> </ul>	
m <sub>ij</sub>	: The contribution to mean sojourn time in regenerative state $S_i$ when system is to make transition in to regenerative state $S_j$ . Mathematically, it can be written as	
	$m_{ij} = E(T_{ij}) = \int_{0}^{\infty} t d[Q_{ij}(t)] = -q_{ij}^{*'}(0)$ , where	
	$T$ ij is the transition time from state $S_i$ to $S_j$ ; $S_i$ , $S_j \in E$ .	
$\mu_i$	: The mean Sojourn time in state $S_i$ this is gven by	
	$\mu_i = E(T_i) = \int_0^\infty P(T_i > t) dt = \sum_j m_{ij}$ , where $T_i$ is	
$(S)/(C)^n$	<ul> <li>the sojourn time in state S<sub>i</sub></li> <li>Symbol for Laplace Stieltjes convolution/Laplace convolution/ Laplace convolution n times</li> </ul>	
~/*	: Symbol for Laplace Steiltjes Transform (LST)/ Laplace	
Transform (LT) The following are the possible transition states of the system		

$$\begin{split} S_0 &= (MO, DCs), S_1 = (MFur, DO), S_2 = (\overline{MO}, \overline{DCs}), S_3 = (\overline{MFwr}, \overline{DO}), \\ S_4 &= (MFUR, DFwr), S_5 = (\overline{MFWR}, \overline{DFwr}), S_6 = (\overline{MFwr}, \overline{DFWR}), S_7 = (MO, DFur), \\ S_8 &= (MFur, DFWR), S_9 = (\overline{MO}, \overline{DFwr}), S_{10} = (MFur, DFwr) \\ The states S_0, S_1, S_2, S_3, S_7, S_9, S_{10} are regenerative while the states S_4, S_5, S_6, S_8 \end{split}$$

are non regenerative as shown in figure1

# State transition diagram



# 4. Transition probabilities and mean sojourn times

Simple probabilistic considerations yield the following expressions for the non-zero elements:  $p_{ij} = \lim_{t \to \infty} Q_{ij}(t) = \int q_{ij}(t) dt$ . The transition probabilities are as follows:

$$dQ_{01}(t) = \lambda e^{-(\beta+\lambda)t} dt, \ dQ_{02}(t) = \beta e^{-(\beta+\lambda)t} dt$$

*and* similarly we can obtain other differential transition probabilities. The transiton probabilities between states can be determined by using Laplace transform Technique. We have

$$p_{01} = \frac{\lambda}{\beta + \lambda}, p_{02} = \frac{\beta}{\beta + \lambda}, p_{10} = g^{*}(\beta + \lambda_{1}), p_{46} = 1 - g^{*}(\beta), p_{86} = 1 - g^{*}(\beta),$$

$$p_{13} = \frac{\beta}{\beta + \lambda_{1}} (1 - g^{*}(\beta + \lambda_{1})), p_{14} = \frac{\lambda_{1}}{\beta + \lambda_{1}} (1 - g^{*}(\beta + \lambda_{1})), p_{47} = g^{*}(\beta), p_{58} = 1,$$

$$p_{20} = \frac{\beta_{1}}{\beta_{1} + \lambda}, p_{23} = \frac{\lambda}{\beta_{1} + \lambda}, p_{31} = \frac{\beta_{1}}{\beta_{1} + \lambda_{1}}, p_{35} = \frac{\lambda_{1}}{\beta_{1} + \lambda_{1}}, p_{68} = 1, p_{70} = g^{*}(\beta + \lambda), p_{79} =$$

$$\frac{\beta}{\beta + \lambda} (1 - g_{1}^{*}(\beta + \lambda)), p_{7,10} = \frac{\lambda}{\beta + \lambda} (1 - g_{1}^{*}(\beta + \lambda)), p_{87} = g^{*}(\beta), p_{10,6} = 1 - g^{*}(\beta),$$

$$p_{96} = \frac{\lambda}{\beta_{1} + \lambda}, p_{97} = \frac{\beta_{1}}{\beta_{1} + \lambda}, p_{10,7} = g^{*}(\beta)$$
(1)

It can be easily verified that  $p_{01}+p_{02}=p_{10}+p_{13}+p_{14}=p_{20}+p_{23}=p_{31}+p_{35}=p_{46}+p_{47}=p_{58}=1$  $p_{68}=p_{70}+p_{79}+p_{7,10}=p_{86}+p_{87}=p_{96}+p_{97}=p_{10,1}+p_{10,5}=1$ 

The mean sojourn times  $(\mu_i)$  in the state  $S_i$  are

$$\mu_{0} = \frac{1}{\beta + \lambda} , \mu_{1} = \frac{1}{\beta + \lambda_{1}} (1 - g^{*}(\beta + \lambda_{1})) , \mu_{2} = \frac{1}{\beta_{1} + \lambda} , \mu_{3} = \frac{1}{\beta_{1} + \lambda_{1}} , \mu_{4} = \frac{1}{\beta} (1 - g^{*}(\beta)),$$
  

$$\mu_{5} = \frac{1}{\beta_{1}} , \mu_{6} = \frac{1}{\beta_{1}} , \mu_{7} = \frac{1}{\beta + \lambda} (1 - g_{1}^{*}(\beta + \lambda)) , \mu_{8} = \frac{1}{\beta} (1 - g^{*}(\beta)),$$
  

$$\mu_{9} = \frac{1}{\beta_{1} + \lambda} , \mu_{10} = \frac{1}{\beta} (1 - g^{*}(\beta))$$
(3)

Also

 $\begin{array}{l} m_{01}+m_{02}=\mu_0, m_{10}+m_{13}+m_{14}=\mu_1, m_{20}+m_{23}=\mu_2, m_{31}+m_{35}=\mu_3, m_{46}+m_{47}=\mu_4, \\ m_{58}=\mu_5, m_{68}=\mu_6, m_{70}+m_{79}+m_{7,10}=\mu_7, m_{86}+m_{87}=\mu_8, m_{96}+m_{97}=\mu_9, m_{10,1}+m_{10,5}=\mu_{10} \\ \text{and} \\ \mu'_1=m_{10}+m_{13}+m_{17,4}+m_{17,4,(6,8)}^n, \mu_3^{\,2}=m_{31}+m_{37,58}+m_{37,58(6,8)}^n, \\ \mu'_9=m_{97}+m_{97,(6,8)}^n, \mu_{10}=m_{10,7}+m_{10,7,(6,8)}^n \end{array}$ (5)

## 5. Reliability and mean time to system failure (MTSF)

Let  $\phi_i(t)$  be the cdf of first passage time from regenerative state S<sub>i</sub> to a failed state. Regarding the failed state as absorbing state, we have the following recursive relations for  $\phi_i(t)$ :

(2)

$$\begin{aligned} \phi_{0}(t) &= Q_{01}(t) \, \widehat{\otimes} \, \phi_{1}(t) + Q_{02}(t) \, \widehat{\otimes} \, \phi_{2}(t) \\ \phi_{1}(t) &= Q_{10}(t) \, \widehat{\otimes} \, \phi_{0}(t) + Q_{13}(t) \, \widehat{\otimes} \, \phi_{3}(t) + Q_{14}(t) \\ \phi_{2}(t) &= Q_{20}(t) \, \widehat{\otimes} \, \phi_{0}(t) + Q_{23}(t) \, \widehat{\otimes} \, \phi_{3}(t), \quad \phi_{3}(t) = Q_{31}(t) \, \widehat{\otimes} \, \phi_{1}(t) + Q_{35}(t) \end{aligned}$$

$$(6)$$

Taking LST of above relations (6) and solving for  $\tilde{\phi}_0(s)$  We have

$$\mathbf{R}^*(\mathbf{s}) = \frac{1 - \tilde{\phi}_0(\mathbf{s})}{\mathbf{s}} \tag{7}$$

(9)

The reliability of the system model can be obtained by taking inverse Laplace transform of (7).

The mean time to system failure (MTSF) is given by

MTSF = 
$$\lim_{s \to o} \frac{1 - \phi_0(s)}{s} = \frac{N_1}{D_1}$$
, where (8)

 $N_1 = (1 - p_{13}p_{31})(p_{02}\mu_2 + \mu_0) + p_{01}(\mu_1 + p_{13}\mu_1) + p_{02}p_{23}(\mu_1 p_{31} + \mu_3)$  $D_1 = (1 - p_{13}p_{31})(1 - p_{02}p_{20}) - p_{10}(p_{01} + p_{02}p_{23}p_{31})$ 

## 6. Steady state availability

Let  $A_i(t)$  be the probability that the system is in up-state at instant 't' given that the system entered regenerative state  $S_i$  at t = 0. The recursive relations for  $A_i(t)$  are given as  $A_0(t) = M_0(t) + q_{01}(t) \odot A_1(t) + q_{02}(t) \odot A_2(t)$  $A_1(t) = M_1(t) + q_{10}(t) \odot A_0(t) + q_{13}(t) \odot A_3(t) + (q_{17.4}(t) + q_{17.4,(6,8)}^n(t)) \odot A_7(t)$  $A_2(t) = M_2(t) + q_{20}(t) \odot A_0(t) + q_{23}(t) \odot A_3(t), A_3(t) = M_3(t) + q_{31}(t) \odot A_1(t) + (q_{37.58}(t) + q_{37.5,(8,6)}n) \odot A_7(t)$  $A_7(t) = M_7(t) + q_{70}(t) \odot A_0(t) + q_{70}(t) \odot A_9(t) + q_{7.10}(t) \odot A_{10}(t)$ 

$$A_{9}(t) = M_{9}(t) + (q_{97}(t) + q_{97.(6,8)}^{n})(t) \otimes A_{7}(t), A_{10}(t) = (q_{10,7}(t) + q_{10,7.(6,8)}^{n}) \otimes A_{7}(t)$$
(10)  
where

$$M_{0}(t) = e^{-(\beta+\lambda)t}, M_{1}(t) = e^{-(\beta+\lambda)t} G(t) , M_{2}(t) = e^{-(\beta+\lambda)t} , M_{3}(t) = e^{-(\beta+\lambda)t} , M_{7}(t) = e^{-(\beta+\lambda)t} \overline{G_{1}(t)} , M_{9}(t) = e^{-(\beta+\lambda)t}$$
(11)

Taking LT of above relations (10) and solving for  $A_0^*(s)$ . The steady state availability is given by

$$A_0(\infty) = \lim_{s \to 0} s A_0^*(s) = \frac{N_2}{D_2}$$
(12)

where

$$\begin{split} N_2 &= ((\mu_0 + \mu_2 p_{02})((1 - p_{13} p_{31}) + \mu_3 (p_{02} p_{23} + p_{01} p_{13}) + \mu_1 (p_{01} + p_{02} p_{23} p_{31})) p_{70} \\ &+ (p_{14} (p_{01} + p_{02} p_{23} p_{31}) + p_{35} (p_{02} p_{23} + p_{01} p_{13})) (\mu_7 + p_{79} \mu_9) \end{split}$$

 $D_{2} = ((\mu_{0} + \mu_{2}p_{02})((1 - p_{13}p_{31}) + \mu_{3}'(p_{02}p_{23} + p_{01}p_{13}) + \mu_{1}'(p_{01} + p_{02}p_{23}p_{31}))p_{70} + (p_{14}(p_{01} + p_{02}p_{23}p_{31}) + p_{35}(p_{02}p_{23} + p_{01}p_{13}))(\mu_{7} + p_{79}\mu_{9}' + p_{7,10}\mu_{10}')$ (13)

## 7. Busy period analysis for server

Let  $B_i(t)$  be the probability that the server is busy in repairing the unit at an instant't' given that the system entered regenerative state  $S_i$  at t=0. The recursive relations for  $B_i(t)$  are as follows:  $B_0(t) = q_{01}(t) \odot B_1(t) + q_{02}(t) \odot B_2(t)$ 

186

Reliability measures of a ssystem of two non-identical units ...

$$\begin{split} B_{1}(t) = & W_{1}(t) + q_{10}(t) \odot B_{0}(t) + q_{13}(t) \odot B_{3}(t) + (q_{17.4}(t) + q_{17.4,(6,8)}^{n}(t)) \odot B_{7}(t) \\ B_{2}(t) = & q_{20}(t) \odot B_{0}(t) + q_{23}(t) \odot B_{3}(t), \\ B_{3}(t) = & q_{31}(t) \odot B_{1}(t) + (q_{37.58}(t) + q_{37.5,(8,6)}n) \odot B_{7}(t) \\ B_{7}(t) = & W_{7}(t) + q_{70}(t) \odot B_{0}(t) + q_{70}(t) \odot B_{9}(t) + q_{7,10}(t) \odot B_{10}(t) \\ B_{9}(t) = & (q_{97}(t) + q_{97.(6,8)}^{n})(t) \odot B_{7}(t), \\ B_{10}(t) = & W_{10}(t) + (q_{10,7}(t) + q_{10,7.(6,8)}^{n})(t) \odot B_{7}(t) \end{split}$$

$$(14)$$

where

$$W_{1}(t) = e^{-(\beta+\lambda_{1})t} \overline{G(t)} + (\lambda_{1}e^{-(\beta+\lambda_{1})t} \mathbb{C}1) \overline{G(t)} , W_{7}(t) = e^{-(\beta+\lambda)t} \overline{G_{1}(t)}$$

$$W_{10}(t) = e^{-\beta t} \overline{G(t)} + (\beta e^{-\beta t} \mathbb{C}1) \overline{G(t)}$$
(15)

Taking LT of above relations (14) and solving for  $B_0^*$  (s). The time for which server is busy due to repair is given by

$$B_0^*(\infty) = \lim_{s \to 0} sB_0^*(s) = \frac{N_3}{D_2}$$
(16)

where

 $N_{3} = (W_{7}*(0) + p_{7,10}W_{10}*(0))(p_{14}(p_{01} + p_{02}p_{23}p_{31}) + p_{35}(p_{01}p_{13} + p_{02}p_{23})) + p_{70}W_{1}*(0)(p_{01} + p_{02}p_{23}) + p_{10}W_{10}*(0)(p_{14}(p_{01} + p_{02}p_{23}p_{31}) + p_{10}W_{10}) + p_{10}W_{10}*(0)(p_{14}(p_{01} + p_{02}p_{23}p_{32}) + p_{10}W_{10}) + p_{10}W_{10}*(0)(p_{14}(p_{01} + p_{02}$  $p_{31}, W_1^*(0) = \frac{\alpha + \lambda_1}{\alpha(\alpha + \beta + \lambda_1)}, W_7^*(0) = \frac{1}{(\alpha_1 + \beta + \lambda)}, W_{10}^*(0) = \frac{1}{\alpha} \text{ and } D_2 \text{ is}$ 

already mentioned.

## 8. Expected number of visits by the server

Let  $N_i(t)$  be the expected number of visits by the server in (0,t] given that the system entered the regenerative state  $S_i$  at t=0. The recursive relations for  $N_i(t)$  are given as

 $N_0(t) = Q_{01}(t) \otimes (1 + N_1(t)) + Q_{02}(t) \otimes N_2(t)$  $N_{1}(t) = Q_{10}(t) \otimes N_{0}(t) + Q_{13}(t) \otimes N_{3}(t) + Q_{17,4}(t) \otimes N_{7}(t) + Q_{17,4,(6,8)}^{n}(t)) \otimes (1 + N_{7}(t))$  $N_{2}(t) = Q_{20}(t) \otimes N_{0}(t) + Q_{23}(t) \otimes N_{3}(t), \\ N_{3}(t) = Q_{31}(t) \otimes (1 + N_{1}(t)) + (Q_{37,58}(t) + Q_{37,5,(8,6)}n) \otimes (1 + N_{1}(t)) \otimes (1 + N_{1}(t))$  $N_7(t)$  $N_7(t) = Q_{70}(t) \otimes N_0(t) + Q_{79}(t) \otimes N_9(t) + Q_{7,10}(t) \otimes N_{10}(t)$  $N_{9}(t) = (Q_{97}(t) + Q_{97,(6,8)}^{n}(t)) \\ (1 + N_{7}(t)), N_{10}(t) = Q_{10,7}(t) \\ (N_{7}(t) + Q_{10,7,(6,8)}^{n}(t)) \\ (1 + N_{7}(t)) \\ (1 + N_{7}(t))$ 

Taking LST of relations (16) and solving for  $\tilde{N}_0(s)$ . The expected numbers of visits per unit time by the server are given by

$$N_{0}(\infty) = \lim_{s \to 0} s \tilde{N}_{0}(s) = \frac{N_{4}}{D_{2}}$$
(18)

where

 $N_4 = p_{70}p_{01}(1 - p_{13}p_{31}) - p_{14}(p_{70}p_{47} + 1 - p_{77.10})(p_{01} + p_{02}p_{23}p_{31}) + (p_{70} + p_{35})(p_{02}p_{23} + p_{01}p_{13})$ and D<sub>2</sub> is already specified.

## 9. Profit analysis

The profit incurred to the system model in steady state can be obtained as  $P_i = K_0 A_0 - K_1 B_0 - K_2 N_0$ where

K<sub>0</sub>=Revenue per unit up-time of the system

(17)

K<sub>1</sub>=Cost per unit for which server is busy

 $K_2$ = Cost per unit visit by the server and  $A_0$ ,  $B_0$ ,  $N_0$  are already defined.

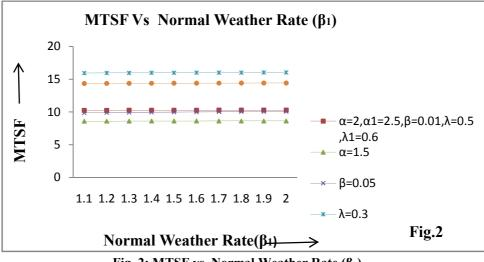


Fig. 2: MTSF vs. Normal Weather Rate (β<sub>1</sub>)

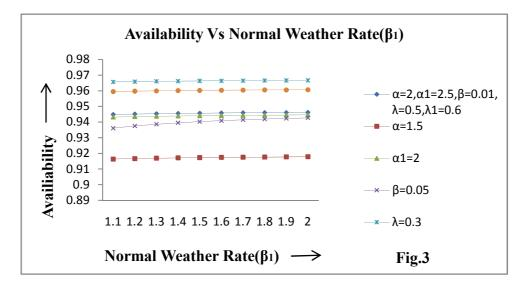


Fig. 3: Availability vs. Normal Weather Rate (β<sub>1</sub>)

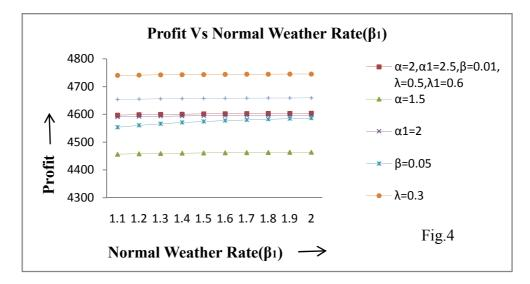


Fig. 4: Profit vs. Normal Weather Rate (β<sub>1</sub>)

## **10. Conclusion**

Considering  $g(t) = \alpha e^{-\alpha t}$  and  $g_1(t) = \alpha_1 e^{-\alpha_1 t}$ , it is analyzed from figures 2, 3 and 4 that MTSF, availability and profit keep on moving up with the increase of normal weather rate ( $\beta_1$ ) and repair rate ( $\alpha$ ) of the main unit. Also, there is an upward trend in availability and profit when repair rate ( $\alpha_1$ ) of duplicate unit increases. The values of these measures go on decline with the increase of abnormal weather rate ( $\beta$ ) and failure rates ( $\lambda$  and  $\lambda_1$ ). Thus, the study reveals that a system of two non-identical units operating in different weather conditions can be made more profitable and reliable to use by giving priority for operation and repair to main unit in case repair activities are allowed in abnormal weather.

#### Acknowledgement

The authors are grateful to the reviewers for making valuable suggestions on this paper which help in improving the academic worth of the research work.

## References

- 1. Goel, L. R. and Sharma, S. C. (1989). Stochastic analysis of a 2-unit standby system with two failure modes and slow switch, Microelectronics Reliability, 29(4), p. 493-498.
- Goel, L. R., Sharma, G. C., and Gupta, R. (1985). Cost analysis of a two unit cold standby system under different weather conditions, Microelectronics Reliability, 25(4), p. 655-659.
- 3. Gupta, R., and Goel, R. (1991). Profit analysis of a two-unit cold standby system with abnormal weather condition, Microelectronics Reliability, 31(1), p. 1-5.

- 4. Gupta, R., Sharma, P. and Sharma, V. (2010). Cost-benefit analysis of a two duplicate-unit parallel system with repair/replacement and correlated lifetimes of the units, Rajasthan Academy of Physical Sciences, Vol. 9(4), p. 317-330.
- Kadian, M.S., Chander, S. and Grewal, A.S. (2004). Stochastic analysis of nonidentical units reliability models with priority and different modes of failure, Decision and Mathematical Science, Vol. 9(1-3), p. 59 – 82.
- Kadian, M.S., Khatkar, J. and Malik, S.C. (2012). Cost analysis of a two-unit cold standby system subject to degradation, Inspection and Priority, Eksploatacja i Niezawodnosc- Maintenance and Reliability, Vol.14(4), p.278-283.
- 7. Kishan, Ram and Jain, Divya (2012). A two non-identical unit standby system model with repair, inspection and post-repair under classical and Bayesian viewpoints, Journal of reliability and statistical studies, 5(2), p. 85-103.
- 8. Mokkadis, G.S., Elias, S.S. and Labib, S.W. (1989). On a two dissimilar unit standby system with three modes and administrative delay in repair, Microelectronics Reliability, 29(4), p. 511-515.
- 9. Osaki, S. and Asakura, T. (1970). A two-unit standby redundant system with repair and preventive maintenance, Journal of Applied Probability, Vol. 7(3), p. 641 648.